

VPTF3-28 Series

HIGH RELIABILITY COTS EMI FILTERS

DESCRIPTION

The VPTF3 series of COTS EMI filters is a cost effective solution for many demanding high reliability applications. A wide input voltage range accommodates nominal 28V inputs including avionics, mobile, ground systems, and other applications. The VPTF3 EMI filter is designed to filter the conducted emissions of multiple VPT series DC-DC converters up to its current rating, providing compliance to MIL-STD-461C/D/E for conducted emissions. A proven design heritage, no optoisolators and a rugged all metal or optional epoxy encapsulated package ensure long term reliability.

The VPTF3 series is intended for harsh environments including severe vibration, shock and temperature cycling. Testing is to JESD22, MIL-STD-810, and MIL-STD-883.

These converters are designed and manufactured in a facility certified to ISO9001, J-STD-001 and IPC-A-610.

This product may incorporate one or more of the following U.S. patents:

5,784,266 5,790,389 5.963.438 5.999.433 6,005,780 6,084,792 6,118,673

FEATURES

- High Reliability at Low Cost
- Up to 3.0 Amp Maximum Current
- Up to 75W Output Power
- Wide Input Voltage Range: 0 to 50 Volts per MIL-STD-704 and MIL-STD-1275
- High Input Transient Voltage: 80 Volts for 1 sec per MIL-STD-704A
- 55 dB Minimum Attenuation at 500 kHz
- Wide Temperature Range, -55°C to 100°C
- Internally Conformal Coated
- Standard Six Sided Non-Hermetic Rugged Metal Package
- Optional Six Sided Rugged Epoxy Encapsulated Package with Integral Metalized EMI shield that is fully compatible with aqueous cleaning processes
- Meets MIL-STD-461C/D/E Conducted Emissions Requirements When Used With a VPT Series DC-DC Converter
- Meets Conducted Susceptibility Requirements of MIL-STD-461C, CS01 and CS02, and MIL-STD-461D/E when used with a VPT Series DC-DC Converter



http://www.vptpower.com

Figure 1 – VPTF3-28 EMI Filter



Figure 2 - VPTF3-28W EMI Filter Standard Metal Package Optional Epoxy Encapsulated Package

(Not to Scale)

Sales Information: Phone: (425) 353-3010 Fax: (425) 353-4030 E-mail: vptsales@vptpower.com



SPECIFICATIONS (T_{CASE} = -55°C to +100°C, V_{IN} = +28V ± 5%, Full Load, Unless Otherwise Specified)

ABSOLUTE MAXIMUM RATINGS			
Input Voltage (Continuous)	50 V _{DC}	Storage Temperature	-55°C to +125°C
Input Voltage (Transient, 1 second)	80 Volts	Lead Solder Temperature (10 seconds)	300°C
Output Current	3.0 Amps	Weight	30g
Power Dissipation (Full Load, T _{CASE} = +100°C)	2.3 Watt		

Parameter	Conditions	VPTF3-28			1114	
Parameter	Conditions	Min	Тур	Max	- Units	
STATIC						
INPUT	Continuous	0	28	50	V	
Voltage	Transient, 1 sec ²	-	-	80	V	
OUTPUT Voltage		$V_{OUT} = V_{IN} - (I_{IN} \times R_{DC})$		V		
Current ¹		0	-	3.0	Α	
Power ¹		0	-	75	W	
DC RESISTANCE		-	-	250	mΩ	
POWER DISSIPATION ²		-	-	2.3	W	
NOISE REJECTION	f = 500 kHz	55	-	-	dB	
CAPACITANCE	Any Pin to Case	10	-	30	nF	
ISOLATION	Any Pin to Case, 500 VDC	100	-	-	ΜΩ	
MTBF (MIL-HDBK-217F)	GM @ TC = 55°C	-	1.67	-	MHrs	

Notes: 1. Derate linearly to 0 at 110°C

2. Verified by qualification testing

BLOCK DIAGRAM

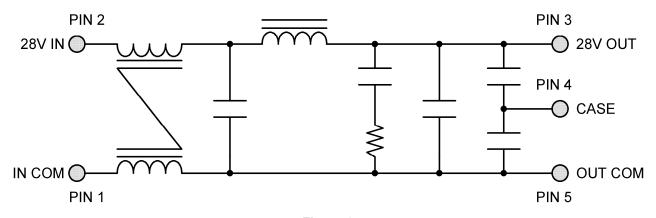


Figure 3



CONNECTION DIAGRAM

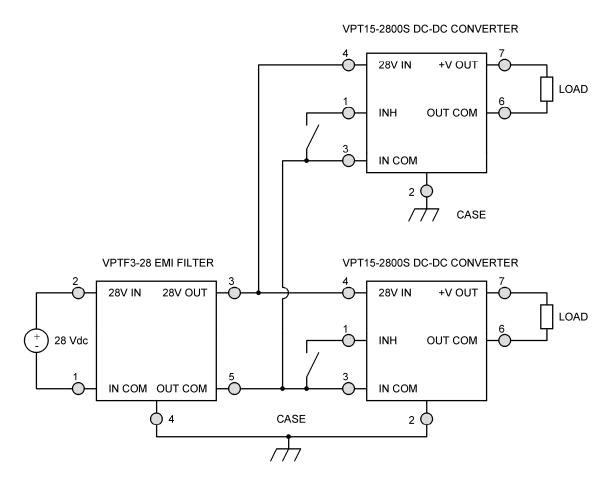
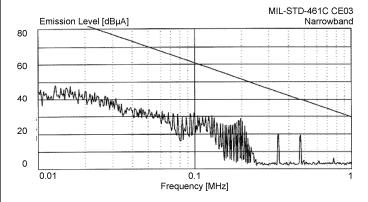


Figure 4 (Shown with multiple VPT Series DC-DC Converters)



EMI PERFORMANCE CURVES

 $(T_{CASE} = 25^{\circ}C, V_{IN} = +28V \pm 5\%, Full Load, Unless Otherwise Specified)$



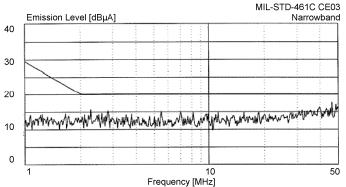
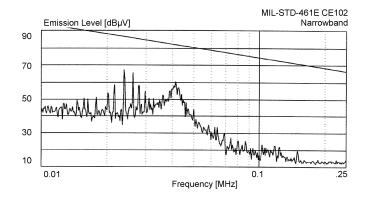


Figure 5 – MIL-STD-461C Two VPT15-2800S With VPTF3-28 EMI Filter



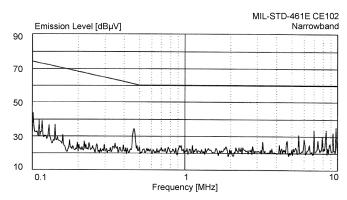
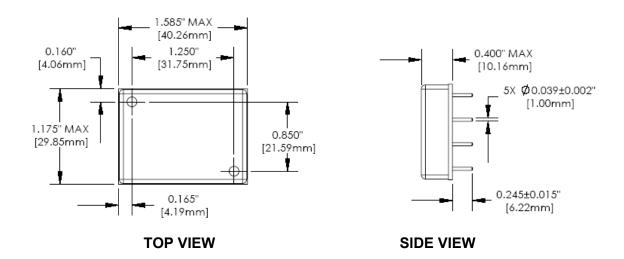
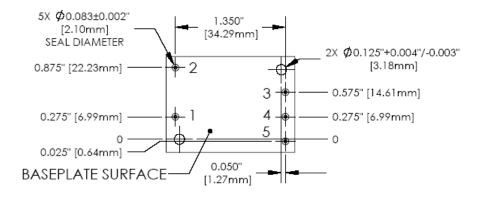


Figure 6 – MIL-STD-461D/E Two VPT15-2800S With VPTF3-28 EMI Filter



STANDARD METAL PACKAGE





Pin	Function		
1	INCOM		
2	28VIN		
3	28VOUT		
4	CASE		
5	OUTCOM		

BOTTOM VIEW

Figure 7 –Package and Pinout (Dimensional Limits are ±0.005" Unless Otherwise Stated)

Package Notes

- 1. Case temperature is measured on the center of the baseplate surface.
- 2. Materials: Baseplate aluminum, conductive conversion coating.

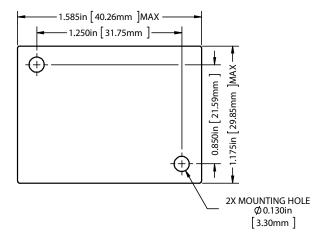
Cover - nickel plated.

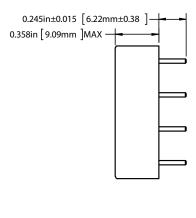
Pins - copper, gold over nickel plating.

- 3. Mounting holes are not threaded. Recommended fastener is 4-40.
- 4. This Package is not hermetic. VPT offers a wide range of hermetic products. Please contact VPT for details if hermetic products are required.



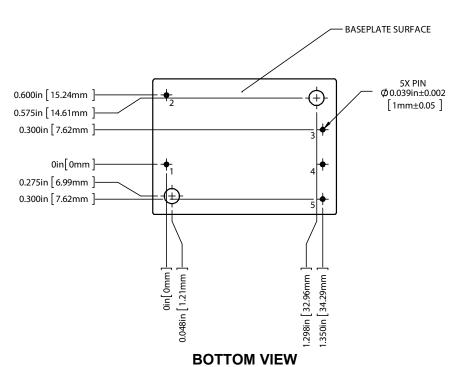
OPTIONAL EPOXY ENCAPSULATED PACKAGE





TOP VIEW

SIDE VIEW



Pin	Function		
1	INCOM		
2	28VIN		
3	28VOUT		
4	CASE		
5	OUTCOM		

Figure 8 –Package and Pinout (Dimensional Limits are ±0.005" Unless Otherwise Stated)

Package Notes

- 1. Case temperature is measured on the center of the baseplate surface.
- 2. Materials: Body epoxy with integral metalized EMI shield. Pins copper, gold over nickel plating.
- 3. Mounting holes are not threaded. Recommended fastener is 4-40.
- 4. This package is highly resistant to chemical, solvent and salt environments and is fully compatible with high volume manufacturing processes including wave solder, cleaning solvents, high pressure sprays and aqueous wash processes.



PACKAGE PIN DESCRIPTION

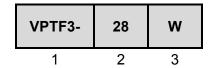
Pin	Function	Description		
1	INCOM	Input Return Connection		
2	28VIN	Positive Input Voltage Connection		
3	28VOUT	Positive Output Voltage Connection		
4	CASE	Case Connection		
5	OUTCOM	Output Return Connection		

100% ENVIRONMENTAL SCREENING

Screening	Condition		
Internal Visual	IPC-A-610, Class 3		
Stabilization Bake	MIL-STD-883, Method 1008, Condition B, 125°C, 24 hours		
Temperature Cycling	MIL-STD-883, Method 1010, Condition B, -55°C to +125°C, 10 Cycles		
Burn-In	96 hours at +100°C		
Final Electrical	100% at 25°C		
External Visual	Internal Procedure		



ORDERING INFORMATION



(1) (2)

Product Series	Nominal Input Voltage		Package Option		
VPTF3-	28	28 Volts	None W	Standard Metal Epoxy Encapsulated	

CONTACT INFORMATION

To request a quotation or place orders please contact your sales representative or the VPT Inc. Sales Department at:

Phone: (425) 353-3010 **Fax**: (425) 353-4030

E-mail: vptsales@vptpower.com

All information contained in this datasheet is believed to be accurate, however, no responsibility is assumed for possible errors or omissions. The products or specifications contained herein are subject to change without notice. VPT, its logo and tagline are registered trademarks in the U.S. Patent and Trademark Office.